

# **Beep at Putterham**

School Staff Spring 2017





### **Summary**

Topic Description	Results	Comparison	
District Climate	49%	48%	Brookline Public Schools
Educating All Students	90% • 13 since last survey	73%	Brookline Public Schools
Feedback	<b>55%</b> ▼9 since last survey	27%	Brookline Public Schools
Professional Learning	43% •9 since last survey	39%	Brookline Public Schools
School Climate	<b>78% △6</b> since last survey	67%	Brookline Public Schools
School Leadership	<b>51% ▼ 0</b> since last survey	55%	Brookline Public Schools
Staff-Family Relationships	<b>74%</b> ▼2 since last survey	<b>72</b> %	Brookline Public Schools
Staff-Leadership Relationships	<b>69% ▲5</b> since last survey	66%	Brookline Public Schools



### **Teaching Efficacy**

**77%**▼7
since last survey

**68%** Brookline Public Schools

22 teacher & staff responses



### **District Climate**

Your average

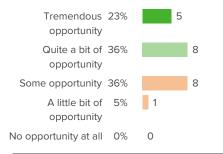
49%

22 responses

District average: 48% Brookline Public Schools

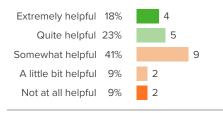
How did teachers & staff respond?

## $\mathbb{Q}.1$ : To what extent do you have the opportunity to do what you do best every day?



Favorable: 59%

### Q.2: How helpful are district leaders in providing the support you need to do your job well?



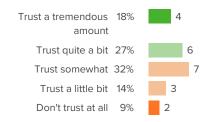
Favorable: 41%

## Q.3: How successful are district leaders in communicating important information to staff?



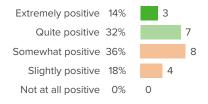
Favorable: 55%

## Q.4: To what extent do you trust the district leaders to do what they say they will do?



Favorable: 45%

## Q.5: Overall, how positive is the working environment in the district as a whole?



Favorable: 45%



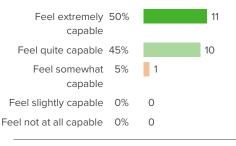
### **Educating All Students**



District average: **73%** Brookline Public Schools

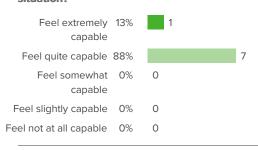
How did teachers & staff respond?

# Q.1: To what extent do you feel capable of interacting with students at this school who are from a different racial and/or cultural background from your own?



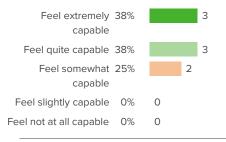
▲ 5 from last survey Favorable: 95%

# Q.2: When an issue of diversity arises in your class, to what extent do you feel capable of addressing the situation?



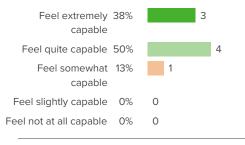
▲ 30 from last survey Favorable: 100%

# Q.3: To what extent do you feel capable of incorporating material about people from different racial or cultural backgrounds into your curriculum?



▼5 from last survey Favorable: **75%** 

# Q.4: To what extent do you feel capable of having conversations about race with your students?



▲ 21 from last survey

Favorable: 88%



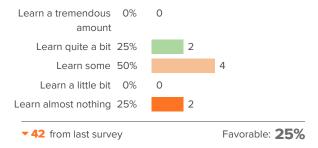
### **Feedback**



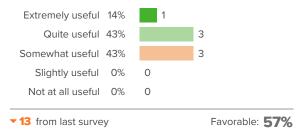
District average: **27%** Brookline Public Schools

How did teachers & staff respond?

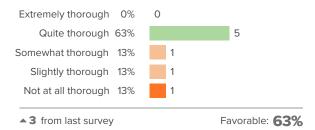
## Q.1: How much do you learn from the teacher evaluation processes at your school?



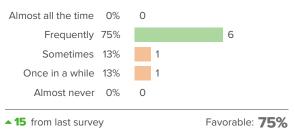
Q.2: How useful do you find the feedback you receive on your teaching?



Q.3: At your school, how thorough is the feedback you receive in covering all aspects of your role as a teacher?



Q.4: How often do you receive feedback on your teaching?





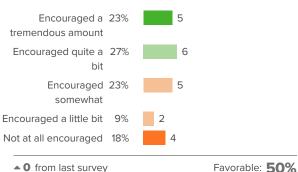
### **Professional Learning**



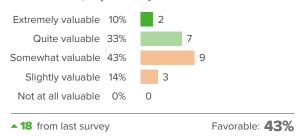
District average: **39%** Brookline Public Schools

How did teachers & staff respond?

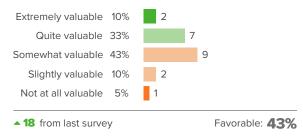
#### Q.1: At this school, to what extent are your ideas and suggestions for improvement encouraged?



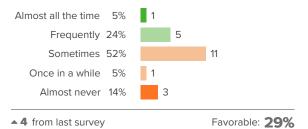
Q.2: How valuable are the professional development opportunities that are organized by this school (or, for BHS teachers, department)?



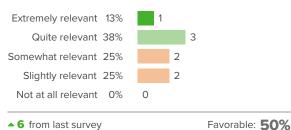
Q.3: How valuable are the professional development opportunities that are organized by district staff?



Q.4: How often do your professional development opportunities help you explore new ideas?



Q.5: How relevant have your professional you teach?





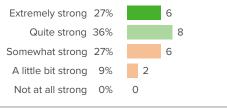
### **School Climate**

Your average Change
78% 
46

District average: **67%** Brookline Public Schools

How did teachers & staff respond?

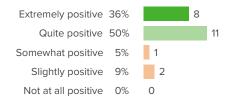
## Q.1: To what extent does this school have a strong sense of community?



▼ 6 from last survey

Favorable: 64%

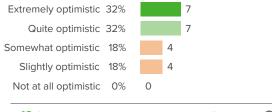
### Q.2: Overall, how positive is the working environment at this school?



▲ 15 from last survey

Favorable: 86%

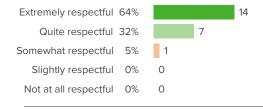
### Q.3: How optimistic are you that this school will continue to improve?



▲ 16 from last survey

Favorable: **64%** 

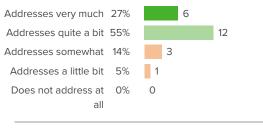
### Q.4: How respectful are the relationships between staff and students at this school?



▼5 from last survey

Favorable: 95%

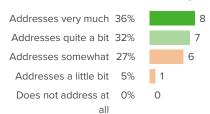
## Q.5: How well does this school address matters related to students' socioeconomic status?



▲ 20 from last survey

Favorable: 82%

## Q.6: How well does this school address matters related to students' race/ethnicity?

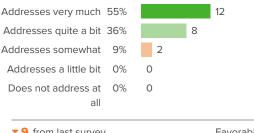


▲ 16 from last survey

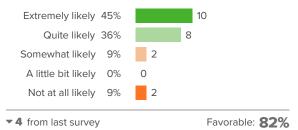
Favorable: 68%



#### Q.7: How well does this school address matters related to students' disabilities?



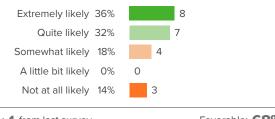
Q.8: If a friend or colleague were looking for a school to send their children, how likely would you be to recommend this school to them?



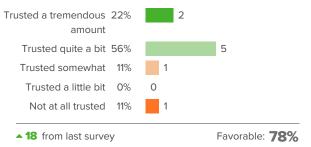
▼9 from last survey

Favorable: 91%

#### Q.9: If a friend or colleague were looking for a teaching job, how likely would you be to recommend this school to them?



Q.10: To what extent are teachers at this school trusted to teach in the way they think is best?





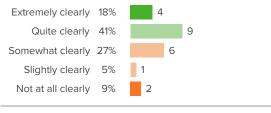
### **School Leadership**



District average: **55%** Brookline Public Schools

How did teachers & staff respond?

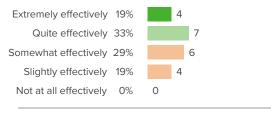
### Q.1: How clearly do school leaders identify their goals for this school?



▲ 7 from last survey

Favorable: 59%

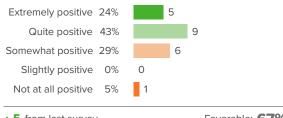
### Q.2: How effectively do school leaders communicate important information to staff?



**▼5** from last survey

Favorable: **52%** 

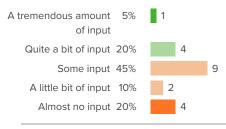
## Q.3: How positive is the tone that school leaders set for the culture of the school?



▲ 5 from last survey

Favorable: **67%** 

# Q.4: When the school (or, for BHS teachers, department) makes important decisions, how much input do staff members have?



▼8 from last survey

Favorable: 25%



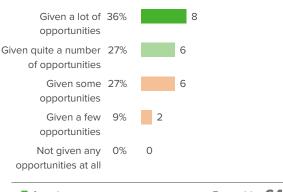
### **Staff-Family Relationships**

Your average Change **74%** 22 responses

District average: **72%** Brookline Public Schools

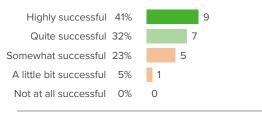
How did teachers & staff respond?

#### Q.1: To what extent are parents/guardians given opportunities to be meaningfully involved at this school?



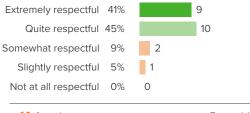
▲ 7 from last survey Favorable: 64%

#### Q.2: How successful is this school in communicating with students' families?



▲ 2 from last survey Favorable: 73%

#### Q.3: At this school, how respectful are the parents towards you?



▼ 14 from last survey

Favorable: 86%



### **Staff-Leadership Relationships**

Your average	Change
69%	<b>▲</b> 5
22 responses	

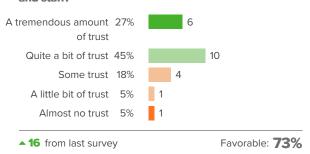
District average: **66%** Brookline Public Schools

How did teachers & staff respond?

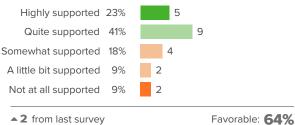
#### Q.1: How respectful are this school's leaders towards you?



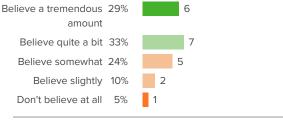
#### Q.2: How much trust exists between school leaders and staff?



#### Q.3: To what extent do you feel supported by this school's leaders?



#### Q.4: To what extent do you believe this school's leaders will do what they say they will do?



▲ 5 from last survey



### **Teaching Efficacy**



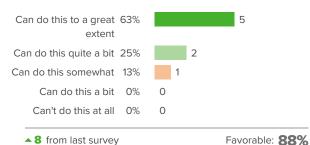
District average: **68%** Brookline Public Schools

How did teachers & staff respond?

### Q.1: To what extent do you feel you can meet the learning needs of students with disabilities?



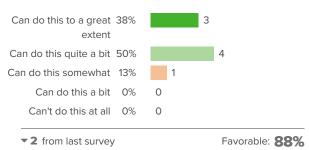
# Q.2: To what extent do you feel you can move through material at a pace that works well for each of your students?



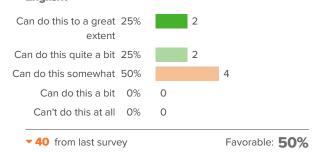
# Q.3: To what extent do you feel you can manage particularly disruptive classes?



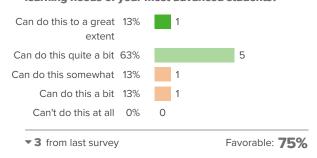
### Q.4: To what extent do you feel you can engage students who are not motivated?



# Q.5: To what extent do you feel you can meet the learning needs of students whose first language is not English?



## Q.6: To what extent do you feel you can meet the learning needs of your most advanced students?







# **Other questions**

How did teachers & staff respond?

